



Student Satisfaction Survey on Teaching Learning Process

168	05:29	Active
Responses	Average time to complete	Status

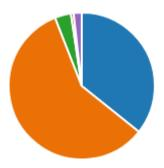
1. How much of the syllabus was covered in the class?

	85 to 100%	87
	70 to 84%	32
•	55 to 69%	27
	30 to 54%	14
	Below 30%	8



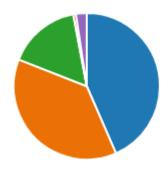
2. How well did the teachers prepare for the classes

	Thoroughly	60
	Satisfactorily	98
	Poorly	6
•	Indifferently	1
	won't teach at all	3



3. How well were the teachers able to communicate?

Always effective	73
Sometimes effective	63
Just satisfactorily	27
Generally ineffective	1
Very poor communication	4



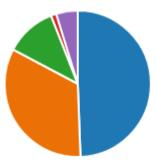
4. The teacher's approach to teaching can best be described as





5. Fairness of the internal evaluation process by the teachers.

Always fair	83
Usually fair	56
Sometimes unfair	19
Usually unfair	2
Unfair	8



6. Was your performance in assignments discussed with you?

Every time	55
Usually	57
Occasionally/Sometimes	26
Rarely	13
Never	17

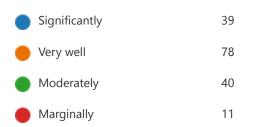


7. The institute takes active interest in promoting internship, student exchange, and field visit opportunities for students.





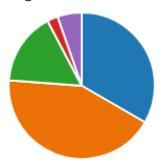
8. The teaching and mentoring process in your institution facilitates you in cognitive, social and emotional growth.



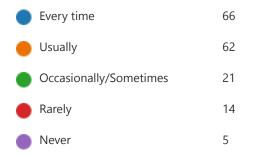


9. The institution provides multiple opportunities to learn and grow.

Strongly agree Insights	56
Agree	72
Neutral	27
Disagree	4
Strongly disagree	9



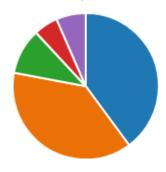
10. Teachers inform you about your expected competencies, course outcomes and programme outcomes.



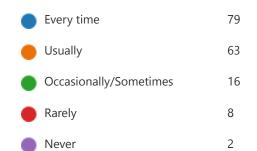


11. Your mentor does a necessary follow-up with an assigned task to you.

Every time	67
Usually	64
Occasionally/Sometimes	17
Rarely	9
I don't have a mentor	11



12. The teachers illustrate the concepts through examples and applications.





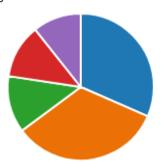
13. The teachers identify your strengths and encourage you with providing right level of challenges.

•		
Fully	Insights	65
Reasonabl	ly	48
Partially		22
Slightly		21
Unable to		12



14. Teachers are able to identify your weaknesses and help you to overcome them.

Every time	1 Insights	53
Usually		56
Occasionally	//Sometimes	21
Rarely		20
Never		18



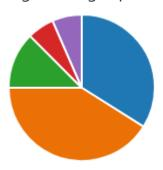
15. The institution makes effort to engage students in the monitoring, review and continuous quality improvement of the teaching learning process.

Strongly agree Winsights	46
Agree	78
Neutral	27
Disagree	10
Strongly Disagree	7



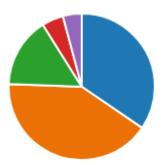
16. The institute/ teachers use student centric methods, such as experiential learning, participative learning and problem solving methodologies for enhancing learning experiences.





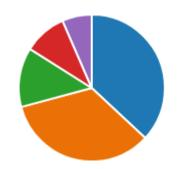
17. Teachers encourage you to participate in extracurricular activities.

Strongly agree	58
Agree	69
Neutral	26
Disagree	8
Strongly disagree	7



18. Efforts are made by the institute/ teachers to inculcate soft skills, life skills and employability skills to make you ready for the world of work.





19. What percentage of teachers use ICT tools such as LCD projector, Multimedia, etc. while teaching.

Above 90%
70 - 89%
50 - 69%
30 - 49%
Below 29%
48
41
27
30
30
30



20. The overall quality of teaching-learning process in your institute is very good.





21. Give three observation / suggestions to improve the overall teaching – learning experience in your institution.



Responses



20 respondents (30%) answered good for this question.

students in their first year

skills of the students

friendly with your students future of students **Student teacher**

student carrier college

good

teachers bbs students

commerce students

students

subject subject/teacher communication with students

teachers are very good teaching

programs for students batch students

language teachers

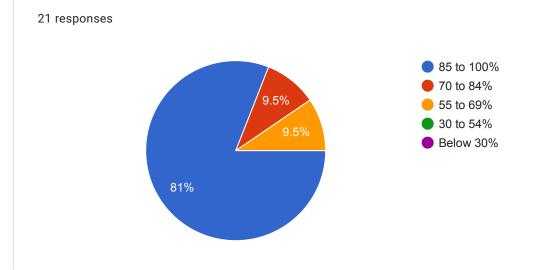
Bhandarkars' Arts & Science College, Kundapura.

21 responses

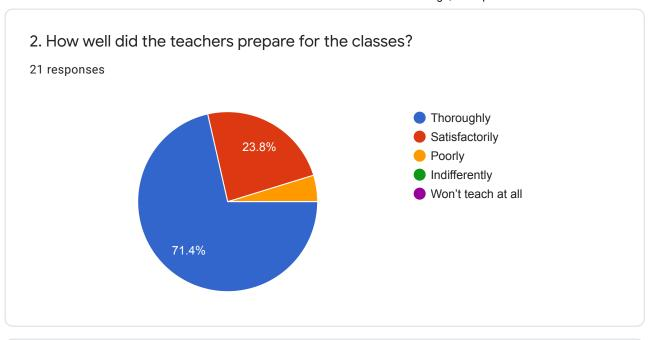
Publish analytics

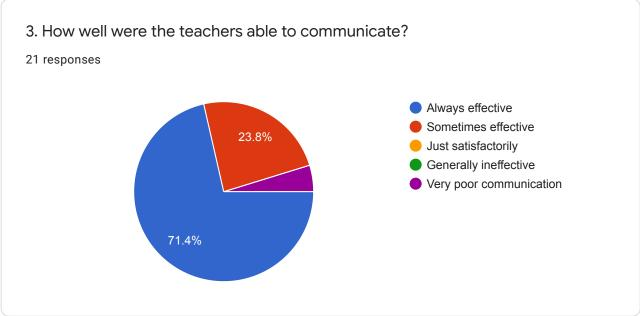
Student Satisfaction Survey on Teaching Learning Process

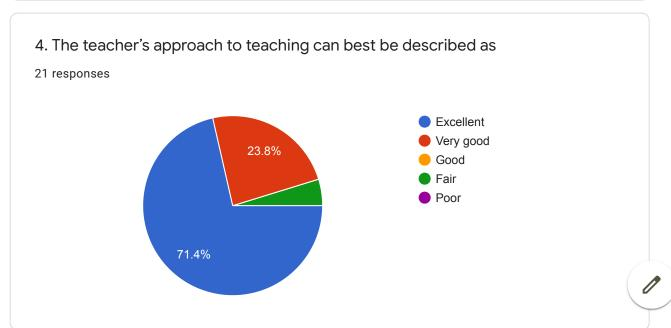
1. How much of the syllabus was covered in the class?

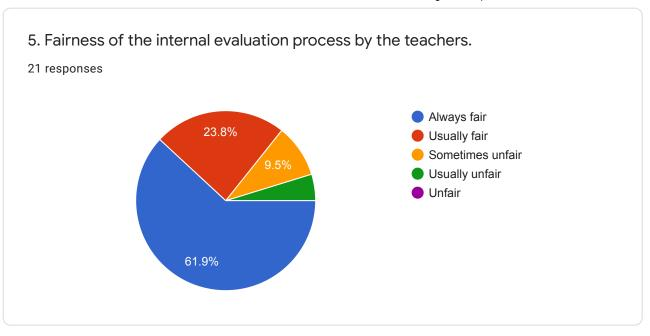


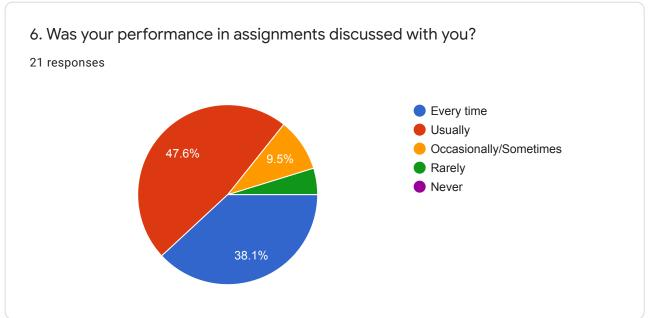




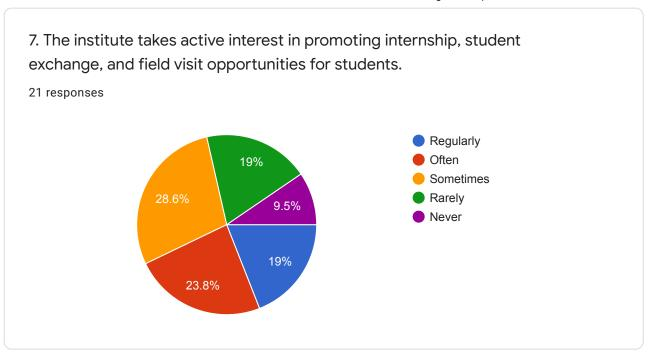


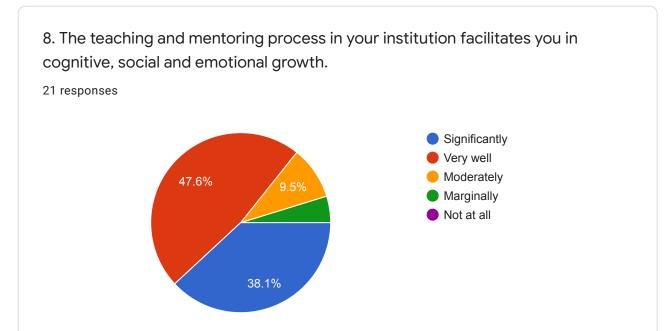




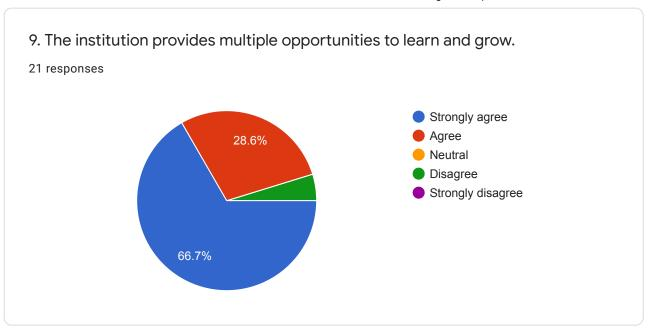


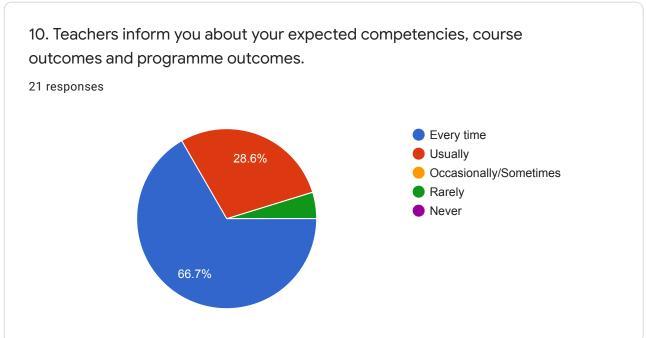




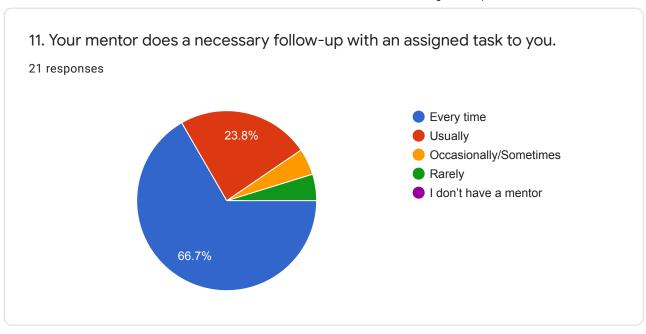


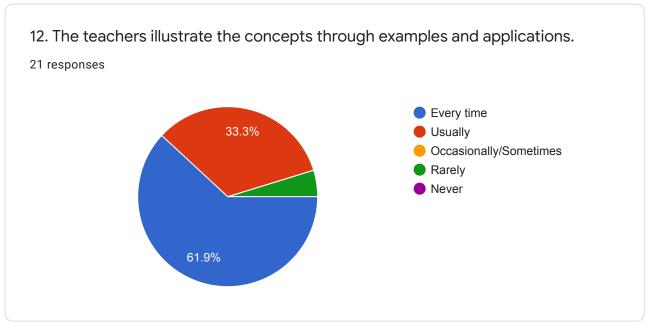




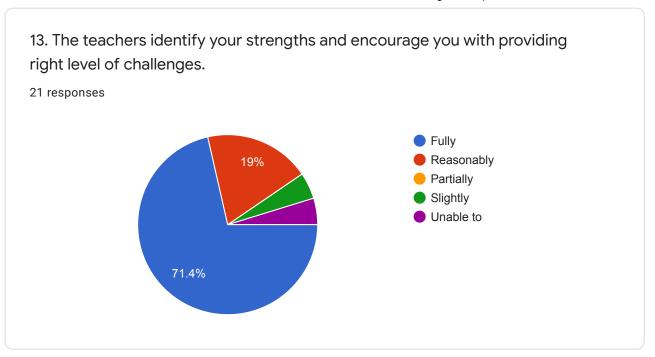


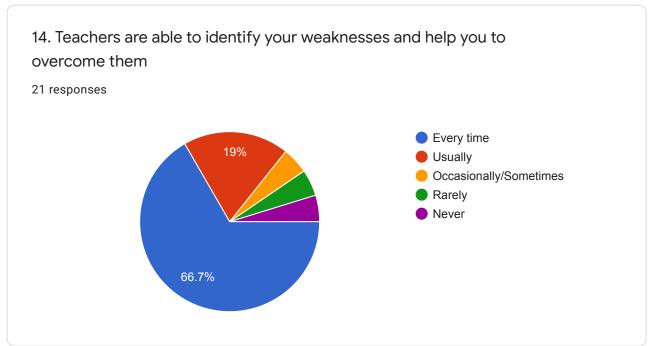




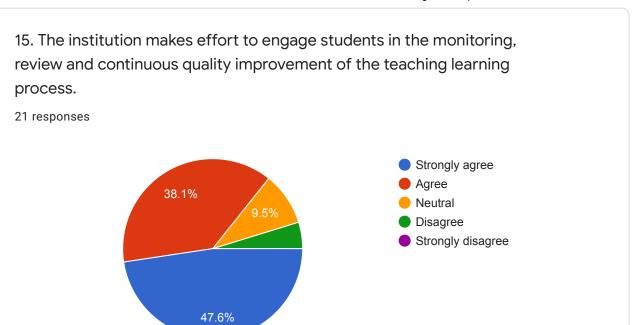


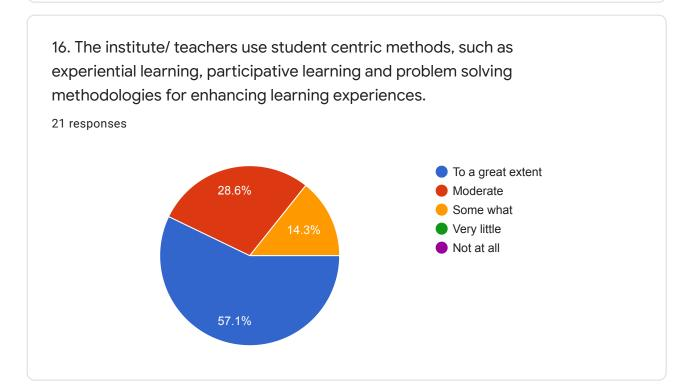




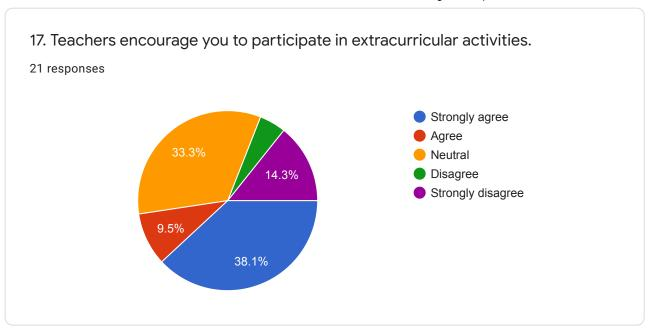


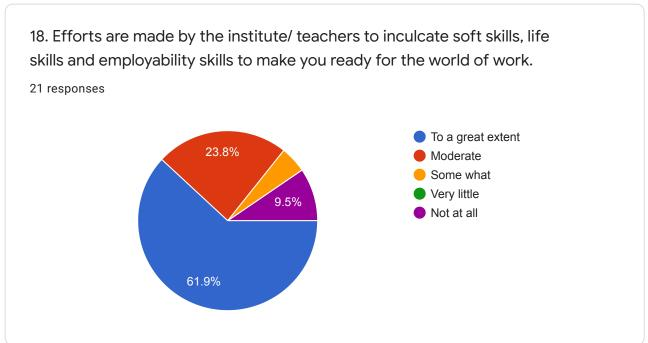




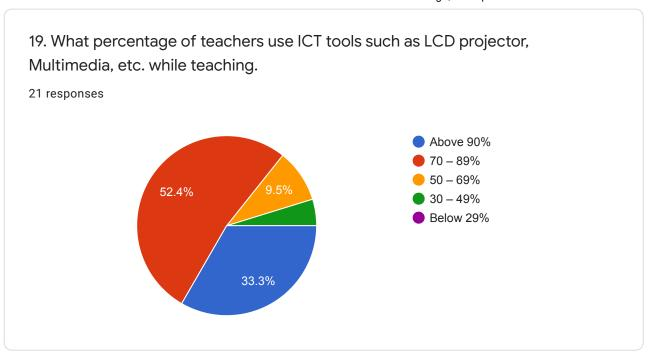


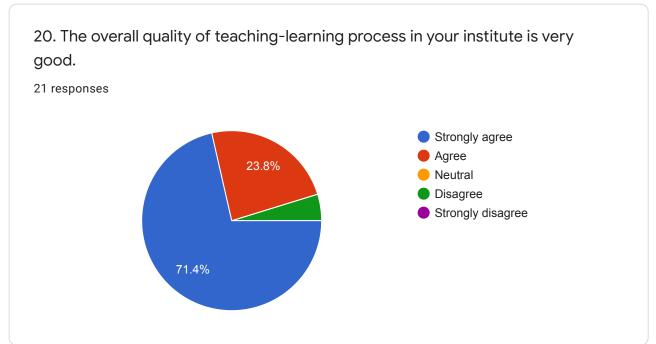




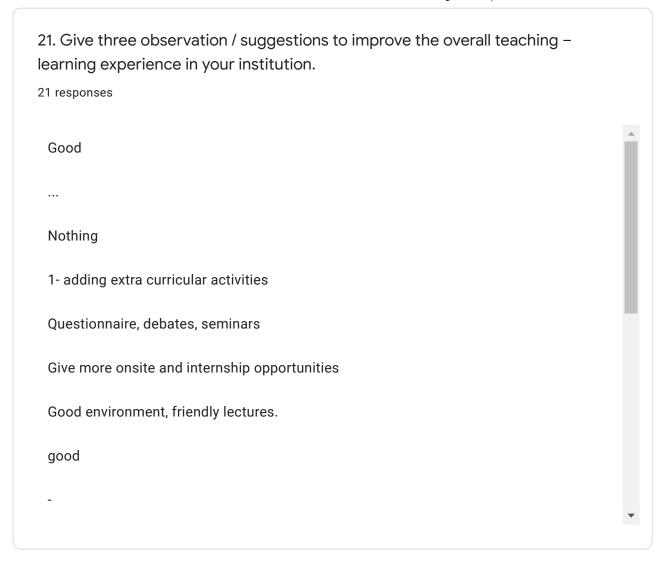












This content is neither created nor endorsed by Google. Report Abuse - Terms of Service - Privacy Policy

Google Forms

